

July 2016 New Mexico Utilization Report

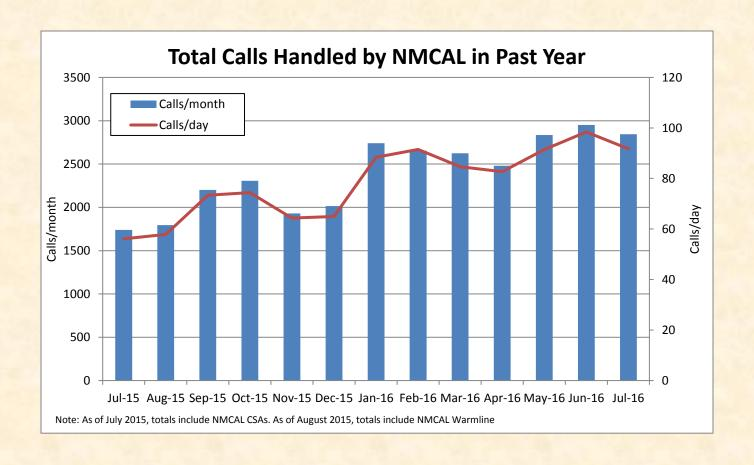
- Overview Summary (pg 1)
- Crisis and Access Line and NSPL (pgs 2-7)
- Peer-to-Peer Warmline (pgs 8-9)

In July of 2016, the New Mexico Crisis and Access Line (NMCAL) handled 2,844 calls. This includes 1,009 calls on the Statewide Crisis and Access Line, 311 New Mexico calls for the National Suicide Prevention Lifeline (NSPL), 738 calls for the Peer-to-Peer Warmline, and 786 after-hours calls forwarded from New Mexico's Behavioral Health Core Service Agencies (CSA's).

July 2016: Calls Answered by Type		
Total Statewide Crisis and Access Line + NSPL Calls	1320	
Total Inbound Clinical Calls	1033	
Calling about Self	886	
Calling about a Child	30	
Calling about another Adult	117	
Outbound Calls	106	
Information/Referral Calls	60	
Seeking information about NMCAL	21	
Public Safety Calls	10	
Administrative	14	
Other	76	
Warmline Calls	738	
Calls Answered For CSA Crisis Lines	786	
TOTAL CALLS ANSWERED FOR NEW MEXICO	2844	



July 2016: Crisis Line Call Data		
Total Calls Handled	1320	
Service Level (answered under 30 sec)	86.6%	
Abandonment Rate	2.5%	
Average Speed of Answer	18 sec	
Average Call Length (all calls)	9.8 min	
Average Call Length (Clinical calls)	17.2 min	



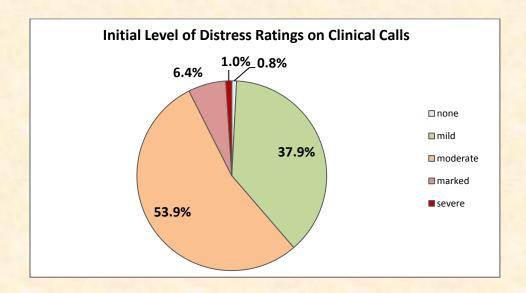


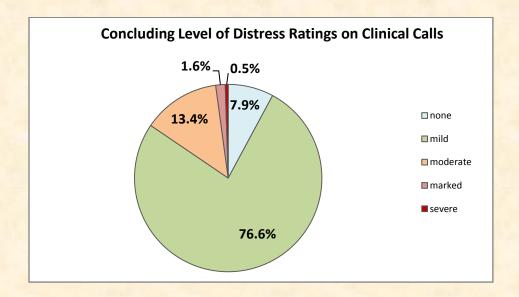
Callers are asked for their county of residence; these responses cannot be independently verified. This data is not necessarily predictive of an overall need for services in each county, as small numbers of callers contact NMCAL quite frequently.

County of Residence	Total Calls	County of Residence	Total Calls
Bernalillo	451	McKinley	9
Catron	0	Mora	0
Chaves	14	Otero	24
Cibola	2	Quay	4
Colfax	2	Rio Arriba	13
Curry	6	Roosevelt	2
De Baca	0	San Juan	8
Dona Ana	212	San Miguel	5
Eddy	9	Sandoval	45
Grant	11	Santa Fe	63
Guadalupe	0	Sierra	8
Harding	0	Socorro	12
Hidalgo	0	Taos	10
Lea	16	Torrance	10
Lincoln	9	Union	1
Los Alamos	7	Valencia	37
Luna	2	(outside NM)	24



NMCAL clinicians rate initial and concluding level of distress on every clinical call. Level of distress is based on both the caller's presentation or overt behavior, and on an assessment of their clinical situation. Even if a caller is not emotional or upset, their level of distress is rated higher if their clinical situation is acute.





Statewide Crisis and Access Line (including NSPL Calls)

Level of Care of Clinical Calls		
Routine	63.3%	
Urgent	33.5%	
Emergent	3.3%	

Primary Presenting Problem in Calls		
Alcohol/Drugs	7.3%	
Anger Management	1.8%	
Anxiety	30.7%	
Child	1%	
Cognitive Concerns/Psychosis	2.1%	
Danger to Others	0.7%	
Depression	8.5%	
Domestic Violence	1.3%	
Family	3.9%	
Grief/Loss	1.3%	
Intentional Self Injury	0.5%	
Medication	0.6%	
Relationship/Marital	5.4%	
Sexual Assault	0.2%	
Situational Stress	10.1%	
Suicide	13.9%	
Workplace/Career Assistance	0.2%	
Other	10.3%	



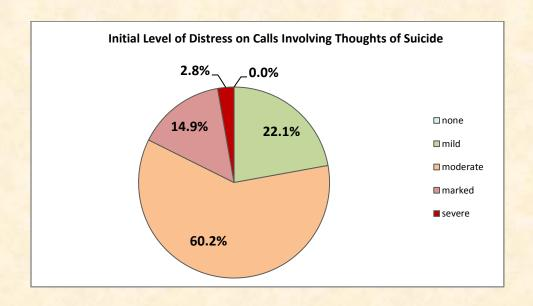
For every clinical call, we track whether the situation could be stabilized by the clinician, or if a more restrictive level of care was necessary. These are the clinical outcomes of the NMCAL calls for July.

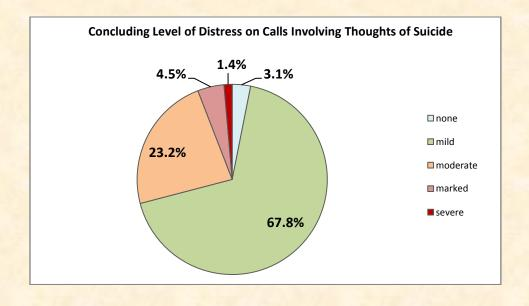
Clinical Outcome For All Counseling Calls	
Caller stabilized by clinician, and referred to community resources if	
appropriate.	95.7%
Clinician made an abuse report.	0.4%
Caller will take the person of concern to the hospital.	0.5%
Caller agreed to go to the hospital.	0.5%
Caller agreed to call 911 regarding immediate danger to a third party.	0.5%
Caller conferenced to 911 due to immediate danger.	1.0%
Clinician contacted police with caller's consent.	0.1%
Clinician contacted police without caller's consent.	1.2%

While it was not always the presenting issue, concerns related to suicide were reported on 13.9% of the clinical calls. Concerns related to drug or alcohol abuse were reported on 7.3% of the clinical calls. In July, 289 NMCAL callers reported concerns about suicide – either for themselves, or for the person of concern. NMCAL clinicians work with our callers to try to deescalate the emergency and create safety plans. We only involve hospital or emergency services when there is no less intrusive way to keep our callers safe.

Clinical Outcome on Calls Involving Suicide	
Caller stabilized by clinician, and referred to community resources if	
appropriate.	89.3%
Caller will take the person of concern to the hospital.	1.0%
Caller agreed to go to the hospital.	1.4%
Caller agreed to call 911 regarding immediate danger to a third party.	1.4%
Caller conferenced to 911 due to immediate danger.	2.8%
Clinician contacted police with caller's consent.	0.3%
Clinician contacted police without caller's consent.	3.8%







Peer-to-Peer Warmline

In July 2016, the Peer-to-Peer Warmline handled 826 calls during its operating hours of 3:30pm to 11:30pm MT.

July 2016: Warmline Utilization Call Data		
Total Calls Handled	738	
Average Call Length (all Warmline calls)	13.7 min	

Outcome For Warmline Calls	
Caller was supported by the call.	92.4%
Caller received referrals.	2.0%
Caller was transferred to NMCAL.	1.4%
Emergency call	0.0%
Other	4.2%

Our Warmline Peers work in conjunction with NMCAL Clinicians to ensure that our callers are receiving the most appropriate services. Therefore calls will sometimes be transferred to/from NMCAL.

Calls Transferred between Warmline and NMCAL	
Calls transferred from NMCAL to Warmline	7
Calls transferred from Warmline to NMCAL	10

Primary Presenting Problem in Warn	nline Calls
Abuse/Neglect	0.4%
Administrative Call	0.4%
Employment/Education	1.9%
Family	3.5%
Finances	2.8%
Food/Nutrition	1.5%
Friends	1.8%
Healthcare	11.0%
Housing	4.0%
Legal	1.5%
Mental Health	56.0%
Relationships	9.3%
Spirituality	3.4%
Substance Use	2.5%

